PROCARE

PROJECT ON CANCER OF THE RECTUM

PROCARE, PROject on CAncer of the REctum

Tamara Vandendael er '' ' ' ' ' '

BWGE 2011

Belgian Cancer Registry

www.kankerregister.org | www.registreducancer.org





PROCARE, PROject on CAncer of the REctum

- Introduction
- Description
- Results
 - I. PROCARE Data Entry
 - II. Feedback
 - III. TME-evaluation program
 - IV. PROCARE RX
 - V. PROCARE RT
- Conclusion





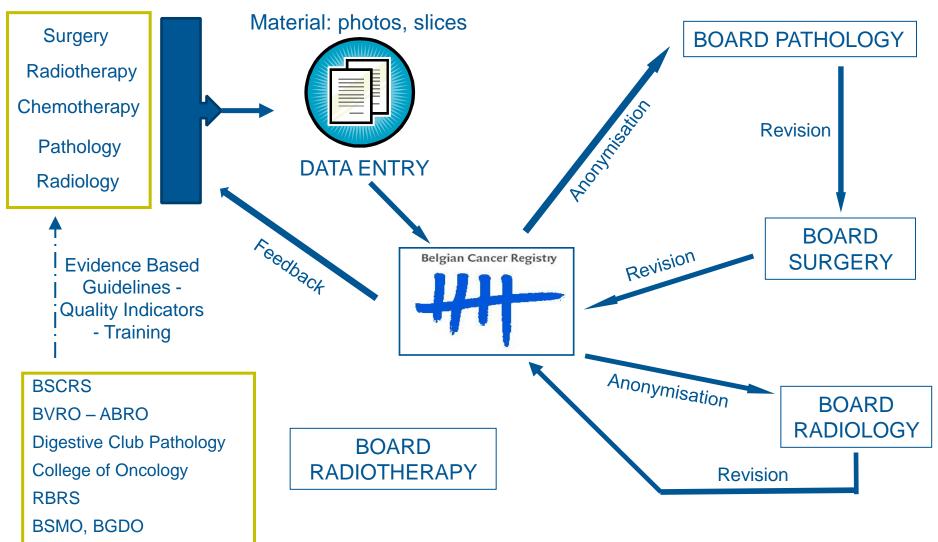
Introduction

- PROCARE = PROject on CAncer of the REctum
 - → Multidisciplinary Belgian Project
 - → Launched in 2003 → continues (at least) until summer 2012
- Objective: Improve outcome in patients with rectal cancer by reducing diagnostic and therapeutic variability
- ! Basis of PROCARE = prospective (online) registration
- ! Continuous program on quality of care assessment



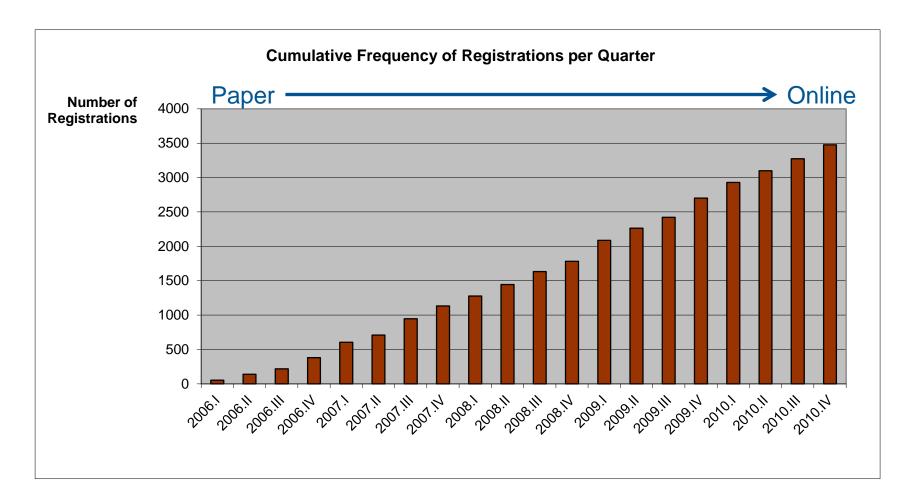
Description



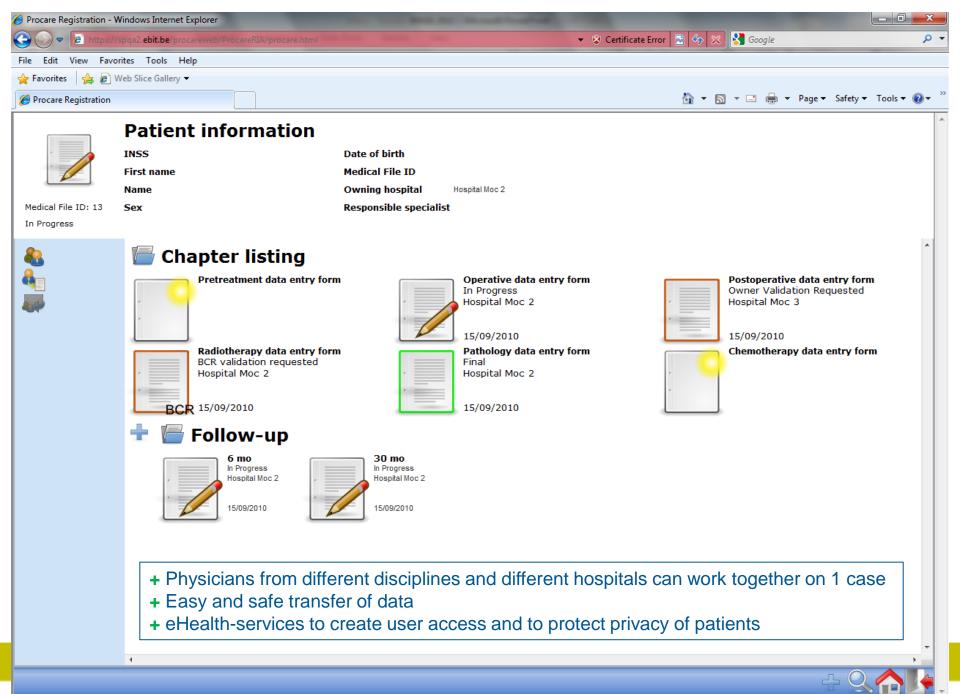




I. PROCARE data entry



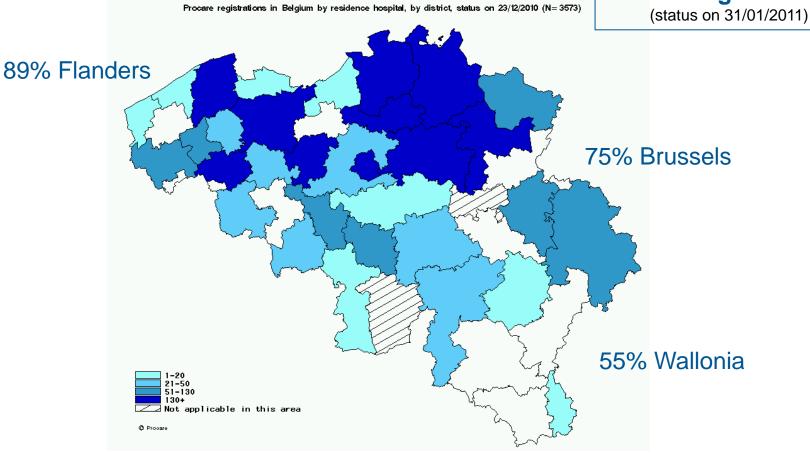






I. PROCARE data entry





www.kankerregister.org





II. Feedback

- Descriptive information, information on missing data and quality of care indicators
- Feedback report & definitions, graphs, survival curves
- Validation + analysis of patient data
- Once a year
- Teams with > 10 registrations: personal feedback
- General feedback results on <u>www.kankerregister.org</u>





III. TME-evaluation program (1)

- What? Anonymous quality assessment of resected TME-specimens, pathological and surgical data
- How? 1) The BCR selects + collects the anonymous material
 - □ Photos of the **fresh** specimen <u>before inking</u> (!)
 - Photos of macro sections
 - Micro slices
 - Pathology Protocol
 - PROCARE pathology checklist





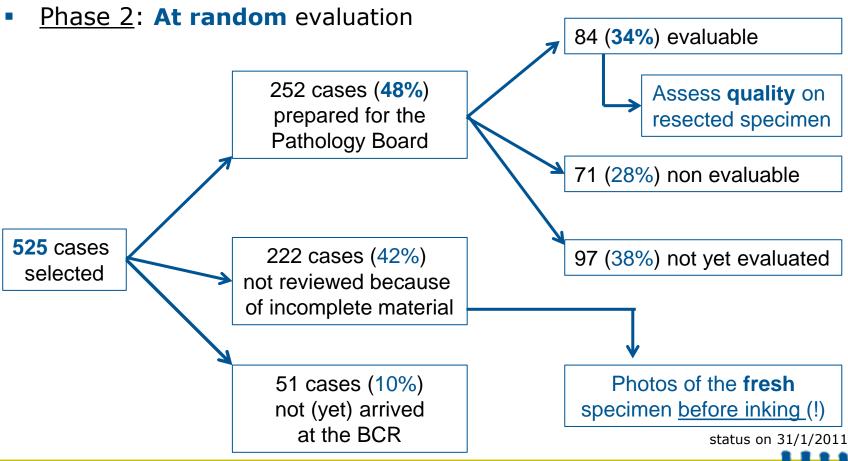
- 2) The **Pathology Board** assesses the quality of the resected specimen on evaluable cases
- 3) The **Surgery Board** performs a final decision on the quality of the resected specimen and on adherence to guidelines
- Outcome of the review? Personal feedback on surgical and pathological aspects





III. TME-evaluation program (2)

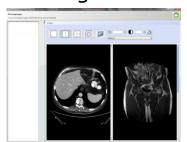
• Phase 1: Candidate trainers \rightarrow 25 TME-trainers \rightarrow TME-teachings





IV. PROCARE RX

- What? Online radiology reviewing platform
- How?
 - Ask for 2nd opinion on cTN and clinical Circumferential Resection Margin (cCRM), based on CT- and/or MRI-images of the pelvis
 - Expert radiologists review anonymously and at random
 → if discordance: second and final review
- Review with anonymity of patient, radiologist, hospital and reviewer
- Status: only 18 cases (!) (status 31/01/2011)
 - → participation should be encouraged



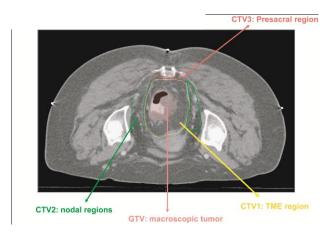


www.kankerregister.org



V. PROCARE RT


- What? Online radiotherapy reviewing platform (Aquilab)
- <u>Aim</u>? Central review to homogenize the <u>Clinical Target Volume</u> (CTV) and <u>organs-at-risk delineation</u> of neoadjuvant irradiation
- Status: 18 hospitals participate, >300 cases reviewed



erregister.org

Conclusion





Participate to this promising project!

Quality Indicators
- Training

BSCRS

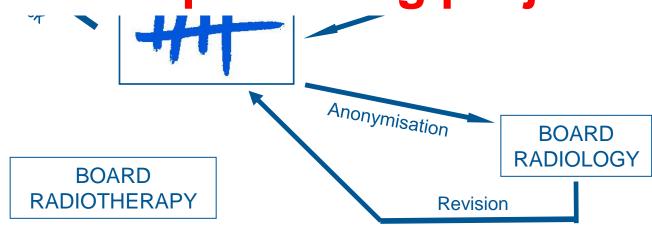
BVRO - ABRO

Digestive Club Pathology

College of Oncology

RBRS

BSMO, BGDO





PROCARE

PROJECT ON CANCER OF THE RECTUM



On behalf of

PROCARE - Belgian Cancer Registry

Koningsstraat / Rue Royale 215 1210 Brussel / Bruxelles Tel. 02 / 250 . 10 . 17 Fax. 02 / 250 . 10 . 11

www.kankerregister.org - www.registreducancer.org tamara.vandendael@kankerregister.org



Belgian Cancer Registry

